# Rectangle

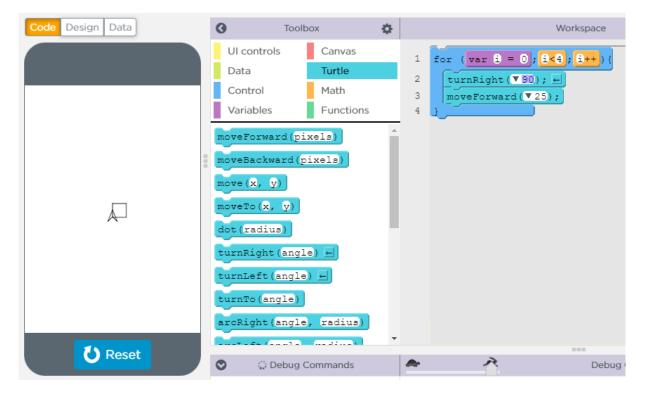
#### **Problem Description**

• Make a rectangle that is 25 units long on the screen.

### Code.org Solution #1:

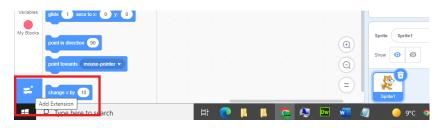
Code Design Data	0	Tooll	xoo	\$	W
	Di Cu Wa Mov Mov dot tur tur tur	l controls ata ontrol ariables eForward (pi eBackward (p e(x, y) eTo (x, y) (radius) nRight (angle nTo (angle) Right (angle	e) = e) = e) =	1 2 3 4 5 6 7 8 9	<pre>turnRight(▼90); = moveForward(▼25); turnRight(▼90); = moveForward(▼25); turnRight(▼90); = moveForward(▼25); turnRight(▼90); = moveForward(▼25);</pre>
<b>V</b> Reset	۲	🔅 Debug (	Commands	<b>A</b> •	~

### Code.org Solution #2:



## Scratch Solution:

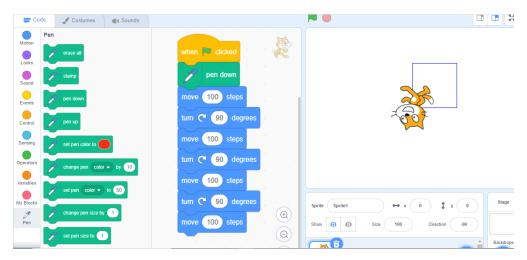
Go to the corner to add an extension.



Add the Pen extension.



#### Rectangle Code:



#### Rectangle Code Version 2 :

